RIGOL Data Sheet

DG2000 Series Function/Arbitrary Waveform Generator

DG2041A

Product Overview

DG2000 Series Function/Arbitrary Waveform Generators adopt DDS technology, which enables to generate stable, high-precision, pure and low distortion signals.

Applications

- Analog Sensor
- Practical Environment Signals
- Circuit Function Test
- IC chip Test

Easy to Use Design

- Clear graphical interface
- Support for Chinese and English menu and input
- Push-help makes information getting more convenient
- File management (support for U disc and local storage)

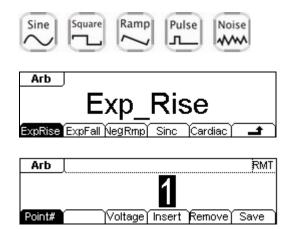


Main Features

- Adopt advanced DDS technology; 14 bits vertical accuracy; 100 MSa/s maximum sampling rate; 512 kpts waveform length
- Output 10 standard waveforms, DC and user-designed arbitrary waveforms
- Abundant modulation functions: AM, FM, PM, PWM, FSK, linear/logarithm sweep and burst
- Abundant output and input: waveform output; synchronous signal output; attached modulation source, external clock reference 10 MHz input, external trigger input and internal 10MHz clock output
- Standard configuration interfaces: USB Device, USB Host, LAN, RS-232, GPIB, support U-disc storage and Web remote control
- Seamlessly interconnect with DS1000 series digital oscilloscope
- Powerful arbitrary waveform edit software "UltraWave"
- Support remote control via a command line

Oct. 2010 RIGOL Technologies, Inc.

> 10 Standard Waves, DC and Editable Arb Waves



10 Standard Waves and DC Output:

Enable to output Sine, Square, Ramp, Pulse, ExpRise, ExpFall, Sinc, Noise and DC waves.

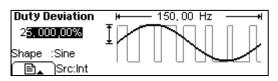
Editable Arb Waves: Enable to edit and output arbitrary wave up to 14bits and 4kpts. In addition, the instrument provides 4 nonvolatile memories for saving custom arbitrary waves. According to Ultrawave, more waves could be edited and saved, or perform analysis for the waves that has already been uploaded to it.

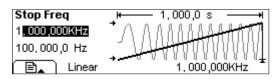
> Abundant Modulation Functions, Sweep, Burst

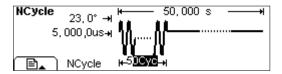
Abundant Modulation Functions: Support AM, FM, PM, PWM and FSK, the modulated waveforms are intuitively shown on the screen.

Sweep: It can output in the form of linearity or logarithm from the start frequency to the stop frequency during the sweep time (1 ms ~ 500 s) you specified. Sweeping can be generated by Sine, Square, Ramp or Arbitrary waveforms.

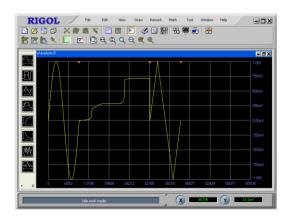
Burst: It can generate versatile waveforms in burst, which can last specific times of waveform cycle (N-Cycle Burst) or output gating pluse if applied external gating signal.







Powerful Waveform Editing Software "UltraWave"



- Windows operation: enable to perform math operations such as"+","-","×" for the waves in two windows.
- Absolute operation: enable to perform absolute operation for the selected waves.
- Filter: enable to perform low pass filtering or smoothing for the whole wave.

In order to meet the most basic needs of users, UltraWave provides 9 standard waveforms. In addition, hand drawing, line (point by point) drawing and arbitrary points drawing are also offered to make it easier to create complex waveforms and to edit multiple waves simultaneously through the multi-file management interface.

Either, UltraWave has following utilitarian functions:

- Save the arbitrary wave that has been created as the format of .txt (text file), .csv (CSV file) and .rdf (arbitrary waveform file).
- Read the wave files stored as the format of .Wfm from DS series Digital Oscilloscope.
- Print wavefroms.
- Download the waves have heen created to the internal storage of DG10X2.

Specifications

All the specifications below apply to DG2000 Series Function/ Arbitrary Waveform Generator unless where noted. To come up to these specifications, two conditions must be met firstly:

- The instrument must have been operated continuously for 30 minutes under the specified operating temperature.
- Do perform Self-Calibration through the Utility menu if the range of operating temperature variations up to or more than 5°C.

Note: All specifications are guaranteed unless where marked "typical".

Specifications

Frequency				
Waveforms	Sine, Square, Ramp, Triangle, Pulse, Noise, DC, Arb			
Sine	1 μHz ~ 40 MHz			
Square	1 μHz ~ 40 MHz			
Pulse	500 μHz ~ 16 MHz			
Ramp	1 μHz ~ 400 kHz			
White Noise	20 MHz bandwidth (-3 dB) (typical)			
Resolution	1 μHz			
Accuracy	± 50 ppm in 90 days ± 100 ppm in 1 year $18^{\circ}\text{C} \sim 28^{\circ}\text{C}$			
Temperature Coefficient	< 2 ppm/°C			
Sine Wave Spectrum Purity	У			
Harmonic Distortion	< 1 Vpp > 1 Vpp			
	DC ~20 kHz -70 dBc -70 dBc			
	20 kHz ~ 100 kHz -65 dBc -60 dBc			
	100 kHz ~ 1 MHz -50 dBc -45 dBc			
	1 MHz ~ 10 MHz -40 dBc -35 dBc			
Total Harmonic Distortion	DC ~ 20 kHz, 1 Vpp <0.2%			
Spurious Signal	DC ~ 1 MHz < -70 dBc			
(non-harmonic)	1 MHz \sim 10 MHz $<$ -70 dBc + 6 dB/octave			
Phase Noise (10 kHz offset)	-115 dBc / Hz (typical)			
Square Wave				
Rise/Fall Time	< 13 ns (10% ~ 90%) (typical: 1 kHz, 1 Vpp)			
Overshoot	< 2% (typical)			
Duty Cycle	20% ~ 80% (to 8 MHz) 40% ~ 60% (to 16 MHz) 50% (>16 MHz)			
Asymmetry (below 50% Duty Cycle)	1% of period + 5 ns			
Jitter	1 ns + 100 ppm of period			
Ramp Wave				
Linearity	< 0.1% of peak output (typical, 1 kHz, 1 Vpp, 100% Symmetry)			
Symmetry	0.0% ~ 100.0%			
Pulse Wave				

Dulas Width	2000 a may naviade 12 na min naviade 1 na vacalution		
Pulse Width	2000 s max period; 12 ns min period; 1 ns resolution		
Variable Edge Time	5 ns ~ 1 ms		
Overshoot	< 2%		
Jitter	1 ns + 100 ppm of period		
Arb Wave			
Frequency Range	1 μHz ~ 12 MHz		
Waveform Length	2 ~ 512 k points		
Vertical Resolution	14 bits (including sign)		
Sampling Rate	100 MSa/s		
Minimum Rising /Falling Time	35 ns (Typical)		
Jitter (RMS)	6 ns + 30 ppm		
Nonvolatile Storage	4 waveforms		
Output Characteristics			
Amplitude [1]	20 mVpp ~ 10 Vpp (50 Ω)		
	40 mVpp ~ 20 Vpp (High Z)		
Vertical Accuracy (100 kHz Sine)	± (1% of setting +1 mVpp)		
A 10 1 51 1 (6)	< 100 kHz 0.1 dB		
Amplitude Flatness (Sine wave relative to 100 kHz, 5 Vpp)	100 kHz ~ 5 MHz 0.15 dB		
relative to 100 kHz, 5 Vpp)	5 MHz ~ 40 MHz 0.3 dB		
DC Offset			
Range (peak value AC+DC)	±5 V (50 Ω)		
	±10 V (High Z)		
Offset Accuracy	± (2%of the Offset Setting + 0.5% of the amplitude+ 2 mV)		
Waveform Output			
Waveform Output Impedance	50 Ω (typical)		
-	$50~\Omega$ (typical) 42 Vpk max. to Earth		
Impedance			
Impedance Isolation	42 Vpk max. to Earth Short-circuit protected; Overload relay automatically disables main		
Impedance Isolation Protection	42 Vpk max. to Earth Short-circuit protected; Overload relay automatically disables main		
Impedance Isolation Protection	42 Vpk max. to Earth Short-circuit protected; Overload relay automatically disables main output. Sine, Square, Ramp, Arb		
Impedance Isolation Protection AM Carrier Waveforms Source	42 Vpk max. to Earth Short-circuit protected; Overload relay automatically disables main output. Sine, Square, Ramp, Arb Internal/ External		
Impedance Isolation Protection AM Carrier Waveforms Source Waveforms	42 Vpk max. to Earth Short-circuit protected; Overload relay automatically disables main output. Sine, Square, Ramp, Arb		
Impedance Isolation Protection AM Carrier Waveforms Source Waveforms Modulation Depth	42 Vpk max. to Earth Short-circuit protected; Overload relay automatically disables main output. Sine, Square, Ramp, Arb Internal/ External Sine, Square, Ramp, Noise, Arb (2 mHz to 20 kHz)		
Impedance Isolation Protection AM Carrier Waveforms Source Waveforms Modulation Depth FM	42 Vpk max. to Earth Short-circuit protected; Overload relay automatically disables main output. Sine, Square, Ramp, Arb Internal/ External Sine, Square, Ramp, Noise, Arb (2 mHz to 20 kHz) 0% ~ 120%		
Impedance Isolation Protection AM Carrier Waveforms Source Waveforms Modulation Depth FM Carrier Waveforms	42 Vpk max. to Earth Short-circuit protected; Overload relay automatically disables main output. Sine, Square, Ramp, Arb Internal/ External Sine, Square, Ramp, Noise, Arb (2 mHz to 20 kHz) 0% ~ 120% Sine, Square, Ramp, Arb		
Impedance Isolation Protection AM Carrier Waveforms Source Waveforms Modulation Depth FM Carrier Waveforms Source	42 Vpk max. to Earth Short-circuit protected; Overload relay automatically disables main output. Sine, Square, Ramp, Arb Internal/ External Sine, Square, Ramp, Noise, Arb (2 mHz to 20 kHz) 0% ~ 120% Sine, Square, Ramp, Arb Internal/ External		
Impedance Isolation Protection AM Carrier Waveforms Source Waveforms Modulation Depth FM Carrier Waveforms Source Modulation waveforms	42 Vpk max. to Earth Short-circuit protected; Overload relay automatically disables main output. Sine, Square, Ramp, Arb Internal/ External Sine, Square, Ramp, Noise, Arb (2 mHz to 20 kHz) 0% ~ 120% Sine, Square, Ramp, Arb Internal/ External Sine, Square, Ramp, Noise, Arb (2 mHz to 20 kHz)		
Impedance Isolation Protection AM Carrier Waveforms Source Waveforms Modulation Depth FM Carrier Waveforms Source Modulation waveforms Phase Deviation	42 Vpk max. to Earth Short-circuit protected; Overload relay automatically disables main output. Sine, Square, Ramp, Arb Internal/ External Sine, Square, Ramp, Noise, Arb (2 mHz to 20 kHz) 0% ~ 120% Sine, Square, Ramp, Arb Internal/ External		
Impedance Isolation Protection AM Carrier Waveforms Source Waveforms Modulation Depth FM Carrier Waveforms Source Modulation waveforms Phase Deviation PM	42 Vpk max. to Earth Short-circuit protected; Overload relay automatically disables main output. Sine, Square, Ramp, Arb Internal/ External Sine, Square, Ramp, Noise, Arb (2 mHz to 20 kHz) 0% ~ 120% Sine, Square, Ramp, Arb Internal/ External Sine, Square, Ramp, Noise, Arb (2 mHz to 20 kHz) DC ~ 20 MHz		
Impedance Isolation Protection AM Carrier Waveforms Source Waveforms Modulation Depth FM Carrier Waveforms Source Modulation waveforms Phase Deviation PM Carrier Waveforms	42 Vpk max. to Earth Short-circuit protected; Overload relay automatically disables main output. Sine, Square, Ramp, Arb Internal/ External Sine, Square, Ramp, Noise, Arb (2 mHz to 20 kHz) 0% ~ 120% Sine, Square, Ramp, Arb Internal/ External Sine, Square, Ramp, Noise, Arb (2 mHz to 20 kHz) DC ~ 20 MHz Sine, Square, Ramp, Arb		
Impedance Isolation Protection AM Carrier Waveforms Source Waveforms Modulation Depth FM Carrier Waveforms Source Modulation waveforms Phase Deviation PM Carrier Waveforms Source	42 Vpk max. to Earth Short-circuit protected; Overload relay automatically disables main output. Sine, Square, Ramp, Arb Internal/ External Sine, Square, Ramp, Noise, Arb (2 mHz to 20 kHz) 0% ~ 120% Sine, Square, Ramp, Arb Internal/ External Sine, Square, Ramp, Noise, Arb (2 mHz to 20 kHz) DC ~ 20 MHz Sine, Square, Ramp, Arb Internal/ External		
Impedance Isolation Protection AM Carrier Waveforms Source Waveforms Modulation Depth FM Carrier Waveforms Source Modulation waveforms Phase Deviation PM Carrier Waveforms Source Modulation waveforms Phase Deviation PM Carrier Waveforms Source Modulation waveforms	42 Vpk max. to Earth Short-circuit protected; Overload relay automatically disables main output. Sine, Square, Ramp, Arb Internal/ External Sine, Square, Ramp, Noise, Arb (2 mHz to 20 kHz) 0% ~ 120% Sine, Square, Ramp, Arb Internal/ External Sine, Square, Ramp, Noise, Arb (2 mHz to 20 kHz) DC ~ 20 MHz Sine, Square, Ramp, Arb Internal/ External Sine, Square, Ramp, Arb Internal/ External Sine, Square, Ramp, Noise, Arb (2 mHz to 20 kHz)		
Impedance Isolation Protection AM Carrier Waveforms Source Waveforms Modulation Depth FM Carrier Waveforms Source Modulation waveforms Phase Deviation PM Carrier Waveforms Source Modulation waveforms Phase Deviation PM Carrier Waveforms Source Modulation waveforms Phase Deviation	42 Vpk max. to Earth Short-circuit protected; Overload relay automatically disables main output. Sine, Square, Ramp, Arb Internal/ External Sine, Square, Ramp, Noise, Arb (2 mHz to 20 kHz) 0% ~ 120% Sine, Square, Ramp, Arb Internal/ External Sine, Square, Ramp, Noise, Arb (2 mHz to 20 kHz) DC ~ 20 MHz Sine, Square, Ramp, Arb Internal/ External		
Impedance Isolation Protection AM Carrier Waveforms Source Waveforms Modulation Depth FM Carrier Waveforms Source Modulation waveforms Phase Deviation PM Carrier Waveforms Source Modulation waveforms Phase Deviation FSK	42 Vpk max. to Earth Short-circuit protected; Overload relay automatically disables main output. Sine, Square, Ramp, Arb Internal/ External Sine, Square, Ramp, Noise, Arb (2 mHz to 20 kHz) 0% ~ 120% Sine, Square, Ramp, Arb Internal/ External Sine, Square, Ramp, Noise, Arb (2 mHz to 20 kHz) DC ~ 20 MHz Sine, Square, Ramp, Arb Internal/ External Sine, Square, Ramp, Arb Internal/ External Sine, Square, Ramp, Noise, Arb (2 mHz to 20 kHz) O ~ 360°		
Impedance Isolation Protection AM Carrier Waveforms Source Waveforms Modulation Depth FM Carrier Waveforms Source Modulation waveforms Phase Deviation PM Carrier Waveforms Source Modulation waveforms Phase Deviation FSK Carrier Waveforms	42 Vpk max. to Earth Short-circuit protected; Overload relay automatically disables main output. Sine, Square, Ramp, Arb Internal/ External Sine, Square, Ramp, Noise, Arb (2 mHz to 20 kHz) 0% ~ 120% Sine, Square, Ramp, Arb Internal/ External Sine, Square, Ramp, Noise, Arb (2 mHz to 20 kHz) DC ~ 20 MHz Sine, Square, Ramp, Arb Internal/ External Sine, Square, Ramp, Arb Internal/ External Sine, Square, Ramp, Noise, Arb (2 mHz to 20 kHz) 0 ~ 360° Sine, Square, Ramp, Arb (except DC)		
Impedance Isolation Protection AM Carrier Waveforms Source Waveforms Modulation Depth FM Carrier Waveforms Source Modulation waveforms Phase Deviation PM Carrier Waveforms Source Modulation waveforms Phase Deviation FSK	42 Vpk max. to Earth Short-circuit protected; Overload relay automatically disables main output. Sine, Square, Ramp, Arb Internal/ External Sine, Square, Ramp, Noise, Arb (2 mHz to 20 kHz) 0% ~ 120% Sine, Square, Ramp, Arb Internal/ External Sine, Square, Ramp, Noise, Arb (2 mHz to 20 kHz) DC ~ 20 MHz Sine, Square, Ramp, Arb Internal/ External Sine, Square, Ramp, Arb Internal/ External Sine, Square, Ramp, Noise, Arb (2 mHz to 20 kHz) O ~ 360°		

PWM			
Carrier Waveforms	Pulse		
Source	Internal/ External		
Modulation Waveforms	Sine, Square, Ramp, Noise, Arb (2 mHz to 20 kHz)		
Width Deviation	0% ~100% of the pulse width		
Sweep			
Carrier Waveforms	Sine, Square, Ramp, Arb		
Туре	Linear or Logarithmic		
Sweep Time	1 ms to 500 s ± 0.1%		
Trigger Source	Manual/Internal/External		
Burst			
Waveforms	Sine, Square, Ramp, Pulse, Noise, Arb		
Types	Count (1 to 50,000 periods), infinite, gated		
Start Phase	-360° ~ +360°		
Internal Period	1 μs – 500 s ± 1%		
Gate Source	External Trigger		
Trigger Source	Manual/Internal/External		
Rear Panel Connector			
External AM Modulation	\pm 5 Vpk = 100% modulation		
	5 kΩ input impedance		
Input/Output Frequency Range	10 MHz ± 500 Hz		
Input/Output Level Range	80 mVpp ~ 10 Vpp/0 dBm (typical)		
Input/Output Impedance	2 kΩ/50 Ω (typical, AC coupled)		
Time	< 1 s		
External Trigger	TTL compatible		
Trigger Input			
Input Level	TTL compatible		
Slope	Rising or falling (selectable)		
Pulse Width	> 100 ns		
Input Impedance	$> 10 \text{ k}\Omega$, DC coupled		
Linear Sweep	< 500 μs (typical)		
Latency Sweep	< 500 ns (typical)		
Trigger Output			
Electrical Level	TTL compatible, input >1 $k\Omega$		
Pulse Width	> 400 ns (typical)		
Output Impedance	50 Ω (typical)		
Maximum Rate	1 MHz		

Remark^[1]:

- Amplitude range (50 Ω): If output frequency >10 MHz, the range is 20 mVpp \sim 5 Vpp $_{\circ}$
- Amplitude range (High Z): If output frequency >10 MHz, the range is 40 mVpp \sim 10 Vpp.

General Specifications

Display					
		Black and Wh	nite LCD Screen		
Display Resolution		256 Horizontal x 64 Vertical			
Grey Degree		4 Level Grey			
Display Contrast (typical)		150:1			
Backlight Brightness		300 nit			
(typical)					
Supply Voltage		1			
Power Consumption		100-240 VACrms, 45-440 Hz, CAT II			
Fuse Le			Less than 50 W		
	Supply Voltage 2 A, T level,		250 V		
Environment					
Ambient Temperature		Operation: 10° C ~ +40°C			
		Non-operation: -20° ~ $+60^{\circ}$			
Cooling Method Natural			Natural cooling		
Humidity Range		Below +35°C: ≤90% relative humidity			
		+35℃~+40℃: ≤60% relative humidity			
Height above sea level		Operation: below 3,000m			
		Non-operation: below 15,000m			
Mechanism					
Dimension	Width		232 mm		
	Height		108 mm		
	Depth		288 mm		
_	Net weight		2.7 kg		
Gross we		eight	4 kg		
IP Protection					
IP2X Calibration Internal					
Calibration Interval					
One year suggested					

Ordering Information

Name of Product

RIGOL DG2000 Series Function/Arbitrary Waveform Generator

Model Frequency

DG2041A 40 MHz

Standard Accessories

- A Power Cord that fits the standard of destination country
- A USB Cable
- A Ouick Guide
- A resource CD(including User's Guide)

Optional Accessories

- BNC Cable
- RS-232 Cable

Warranty

Thank you for choosing **RIGOL** products!

RIGOL Technologies, Inc. warrants that this product will be free from defects in materials and workmanship from the date of shipment. If a product proved defective within the respective period, **RIGOL** will provide repair or replacement as described in the complete warranty statement.

For the copy of complete warranty statement or maintenance, please contact with your nearest **RIGOL** sales and service office.

RIGOL do not provide any other warranty items except the one being provided by this summary and the warranty statement. The warranty items include but not being subjected to the hint guarantee items related to tradable characteristic and any particular purpose. **RIGOL** will not take any responsibility in cases regarding to indirect, particular and ensuing damage.

Contact Us

If you have any problem or requirement during using our products, please contact **RIGOL** Technologies, Inc. or the local distributors.

Domestic: Please call Tel: (86-10) 8070 6688 Fax: (86-10) 8070 5070

Service & Support Hotline: 800 810 0002 9:00 am - 5: 00 pm from Monday to Friday

Or by e-mail:

service@rigol.com

Or mail to:

RIGOL Technologies, Inc.

156# CaiHe Village, ShaHe Town, ChangPing District, Beijing, China

Post Code: 102206

Overseas: Contact the local **RIGOL** distributors or sales office.

For the latest product information and service, visit our website: http://www.rigol.com/